



Reliable components – intelligent system solutions

Heavy-duty camera monitoring solutions





ADVANTAGE THROUGH DEVELOPMENT KNOW-HOW

- . 25 years of industry experience
- . In-house development centre
- . Modular product program
- . Certified product quality

MOTEC – CAMERA MONITOR SYSTEMS

Whether in the construction industry, in goods traffic, industry, logistics or agriculture – Motec has been one of the leading manufacturers of high-quality and intelligent heavy-duty camera monitoring systems for commercial vehicles and mobile applications.

In the past 25 years, we developed from a camera manufacturer to a system provider. Today, the name Motec stands for intelligent solutions that are tailor-made for the respective requirements and applications of our customers. It is our objective to offer solutions that are best suited to solve your viewing challenges. In addition to efficient technologies we count on the experience and comprehensive market and industry knowledge of our employees.

Motec complies with all international industry and quality standards. All of our processes are monitored and documented 100%. Furthermore, we count on a high level of integration – it's quality "Made in Germany". Selection and processing of raw and finished materials as well as development, production, and service procedures are at OEM level.

MOTEC – HIGHLY EFFICIENT SERVICE

Motec Service – Excellent service made simple:

- Simply call our hotline
- Within 24 hours we will ship a replacement unit
- . Just return faulty devices
- . We inspect the damage and calculate the cost for the repair
- . Repair or keep the replacement device – it's your decision

HOTLINE

Phone +49 6433 9145-9888 Fax: +49 6433 9145-9877 service@motec-cameras.com

ELECTRONIC SYSTEM DEVELOPMENT

Motec has many years of experience in the development of robust cameras for mobile use and their adaptation to customer- and application-specific features. This expertise extends to the development of complex and reliable video control monitors, e.g., CMOS technology. In addition, we develop complex high-speed designs with Altera or Xilinx-FPGA memory integration.

Our developments consider the environmental effects in the application of commercial vehicles (vibration, shock, and temperature resistance, electromagnetic compatibility, protective circuits, etc.) to the same extent as special requirements of mobile power supply systems (wide voltage range, load dump, etc.). In addition, we comply with specific requirements and standards (e.g., industry and MIL standards) of the respective industry sector in which we work.

SOFTWARE DEVELOPMENT

Our software development engineers have years of extensive experience in the programming of:

- Complex embedded systems including FPGA- and micro controller programming (Hardware/Software Codesign, In-the-loop testing)
- CAN bus and the evaluation and programming of analogue and digital control signals
- Image processing and image evaluation, such as image optimisation, pattern recognition, stitching, etc.
- Ergonomic user interfaces and development of applications
- Apps for operating systems of mobile terminals such as Android or iOS

DESIGN DEVELOPMENT

The optimum protection of our product housing requires extensive development with regard to:

- Durability and air-tightness, especially when it comes to the protection from environmental effects (waste water, dust, chemicals, electromagnetic radiation)
- Material properties, e.g., aluminium die casting and housings made of plastic injection moulding, housings made of milled aluminium and stainless steel, bent sheet metal parts and surface finishing
- Robust design, especially for explosion-hazardous areas of Zone 1 and 2
- View angle and field of vision design
- Ergonomics

CABLE PRODUCTION

To achieve an optimum connection between robust camera monitoring systems, it requires standardised cables with a long service life. In order to ensure our systems comply with these conditions, the following are considered the minimum requirements for our cable production:

- 100 % traceability (via batch and serial numbers)
- 100% semi-automatic, logged and functional end test
- . Crimp height measuring
- . Automatic crimping force monitoring
- Pull testing
- Micrograph laboratory
- EDP-supported merchandise management and production planning and control systems
- . Operational data recording via bar code









22





38

Motec product program

TABLE OF CONTENTS

	HEAVY-DUTY CAMERAS			HEAVY-DUTY	MONITORS		VIDEO CONT	ROL UNITS
8	MC3000B	Universal camera	18	MD3071A	7" Monitor	24	MB1205	Video control unit
8	MC3000B-VA	Stainless steel camera	18	MD3071A-V	7" Monitor vertical	24	MB1405-Quad	Video control unit
9	MCDE3000	Ethernet camera	19	MD3072B-Quad	7" Monitor	25	MBE5200-1	Operator control unit
9	MC6000D	Universal camera	19	MD3074A-Quad	7" Monitor	25	MVCD1000	Video control unit
10	MC7000P-GH	Universal camera	20	MD3100	10.2" Monitor	26	MVCU1300	Video control unit
10	MC7000P-4-E	Universal camera	20	17" LCD monitor		26	MVCU1400	Video control unit
11	MC7180N	Wide angle camera	21	19" LCD monitor		27	MVCU1500	Video control unit
11	MC5200	Motor zoom camera				27	MVCU1600	Video control unit
12	MC9000	Fork camera						
12	MC9150P	Fork camera						
13	MC9250P	Fork camera						
13	MC925C	Fork camera						
14	MC4000A-IR	Infra-red camera						
14	PathFindIR II	Thermal imaging camera						

RADIO SYSTEMS, DATA LOGGING, CABLES

30	MVR6000	Analogue radio system
30	MVR6050	Analogue radio system
31	MVRD1000	Digital wireless system
31	MVR5200-1	Digital wireless system
32	DVR-EMV200S	2-Channel recorders
32	DVR-EMV400	Digital recorder
32	DVR-EMV400- WLAN	Digital recorder
33	DVR-BD-301 W-WIFI	Digital recorder
34	Plug-in connector	
36	Standard cables	
37	Special cables	

	ACCESSORY		APPENDIX
40	Camera accessories	52	Camera match code
41	Camera light shield	53	Angle of view
41	Camera cleaning unit	54	Camera image
42	Monitor brackets	55	IP protection types
44	Monitor light shield covers		
44	Monitor damping sets		
45	Batteries and charging units		
46	Voltage transformers		
46	Power packs		
47	Miscellaneous		
48	Pulley, strain relief set		

Legal notice

© Motec GmbH 2016 Images: Motec GmbH, Fotolia.com All data without guarantee. Errors and omissions excepted.






Heavy-duty cameras: robust, reliable, versatile

MOTEC CAMERAS CAN TAKE A LOT AND GIVE EVEN MORE

Motec cameras are easy to integrate thanks to their modular design:

- . Numerous connection cables and a variety of plug options
- . Support of many video protocols
- . Analogue and digital video engines in SD and HD resolution
- . Lenses with horizontal angle of view from 20° to 180°
- . With and without IR illumination
- . Highest level of protection classes



Molec Heavy-Duty Camera Solutions

HEAVY-DUTY CAMERAS





MC3000B series

Based on its design and equipment, the MC3000B is a heavy-duty camera with many applications. Multiple angles of view and the robust aluminium housing makes this design the optimum camera for large view-obstructing machines that are subject to extreme weather and environmental conditions. The MC3000B is also available as EX2 variant.



MC3000B-VA series

The MC3000B-VA heavy-duty camera is made of alloy steel and suitable for the use in maritime applications and in areas requiring a high degree of hygiene. The VA steel and the applicable protection class allows the use of steam for cleaning purposes and increases the camera's resistance to corrosion and acid.





MCDE3000 series

The MCDE3000 is a heavy-duty Ethernet camera and can be used in networks compliant with IEEE 802.3 (LAN). Fitted with intelligent image processing and dynamic overlays, the camera functions as a smart sensor in a variety of applications, e.g., integration into video monitoring systems or video streaming.





MC6000D series

Based on its design, the MC6000D is a very flexible **heavy-duty camera** that can be used for municipality purposes as well in the agriculture and transportation area. The camera's robust design and special surface treatment makes it suitable for use in inclement weather conditions.

Technical Data	MC3xxx-B-x	MC3xxxB-x-VA
Image sensor	CMOS 1/4"	CMOS 1/4"
Horizontal angle of view	20° 40° 70° 90° 100° 115°	20° 40° 70° 90° 100° 115°
Resolution	H 640 x V 480 pixels	H 640 x V 480 pixels
Luminous sensitivity	< 0.05 lx	< 0.05 lx
Window heater	✓	✓
Protective glass	✓	✓
Voltage supply	9 V to 32 V DC	9 V to 32 V
Video system	PAL	PAL
Type of protection	IP68 IP69K	IP68 IP69K
Shock-resistant	50 g	50 g
Vibration-resistant	5 g	5 g
Storage temperature	-60 °C to +85 °C	-60 °C to +85 °C
Operating temperature	-60 °C to +85 °C	-60 °C to +85 °C
Housing	Aluminium, anodised	Stainless steel
Weight	0.40 kg	1.10 kg

MCDE3xxx	MC60xxD-x	Technical Data
CMOS 1/4"	CMOS 1/4"	Image sensor
20° 40° 70° 90°	70° 90°	Horizontal angle of view
H 640 x V 480 pixels	H 640 x V 480 pixels	Resolution
< 0.05 lx	< 0.05 lx	Luminous sensitivity
✓	✓	Window heater
✓	✓	Protective glass
PoE+ acc. to IEEE 802.3at	9 V to 32 V DC	Voltage supply
PAL	PAL	Video system
IP68 IP69K	IP68 IP69K	Type of protection
50 g	100 g	Shock-resistant
5 g	5 g	Vibration-resistant
-40 °C to +85 °C	-40 °C to +85 °C	Storage temperature
-40 °C to +70 °C	-40 °C to +85 °C	Operating temperature
Aluminium, anodised	Aluminium, anodised	Housing
0.40 kg	0.40 kg	Weight



HEAVY-DUTY CAMERAS





MC7000P-GH series

Based on its **mini module design**, the MC7000P-GH is suitable for the installation in mobile machines with limited space available. The individually adjustable lens makes it possible to install the camera vertically, horizontally, at an angle, or overhead. The material of the housing has a high content of elastomer that allows for the elastic deformation during periods of tensile and pressure loads. However, subsequently, this allows the housing to return to its original shape.



MC7000P-E series

Based on its **small design**, the MC7000 P-4-E is perfectly suitable for the installation on mobile machines with limited space available. The individually adjustable lens makes it possible to install the camera vertically, horizontally, at an angle, or overhead. The stainless steel housing guarantees a high level of durability to prevent corrosion and resist acids.








MC7180N-4

The MC7180N is a heavy-duty wide-angle camera, used with 270°/360° visual systems. The 180° angle of vision and the small robust design guarantee a long service life even during rough applications. The high flexibility of the system allows the adaptation to different vehicles and visual problems.



MC5200

The MC5200 is a heavy-duty motor zoom camera to monitor crane hooks, winches and loads. State-of-the-art video module technology provides sharp and high-contrast images allowing for an 18-times optical zoom and a 26-times digital zoom. The Motec System-Bus (MSB) controls the camera. The MC5200 it is also available as EX2 version.

MC7180N-4	MC5200	Technical Data
CMOS 1/3"	CCD, 1/4" EX View HAD	Image sensor
180°	1.6° to 47.5°	Horizontal angle of view
H 672 x V 492 pixels	H 850 x V 670 pixels	Resolution
< 0.5 lx	< 0.7 lx	Luminous sensitivity
Passive	✓	Window heater
	✓	Protective glass
9 V to 16 V DC	18 V to 32 V DC	Voltage supply
NTSC	PAL	Video system
IP68 IP69K	IPX5 IP68	Type of protection
50 g	50 g	Shock-resistant
5 g	10 g	Vibration-resistant
-40 °C to +85 °C	-40 °C to +85 °C	Storage temperature
-35 °C to +65 °C	-35 °C to +60 °C	Operating temperature
Aluminium, anodised	Aluminium, anodised	Housing
0.11 kg	1.13 kg	Weight

Molec Heavy-Duty Camera Solutions

HEAVY-DUTY CAMERAS





MC9000

The MC9000 **fork camera** is designed especially for forklift trucks and is mounted to the **inside of the fork**. This places the camera at the eye level of the pallet. Based on its pinhole size opening in the housing, the lens is protected from damage that may be caused by lattice boxes or pallets.





MC9150P

The MC9150P camera is designed especially for forklift trucks and is mounted to the **back of the fork**. The 50° viewing angle makes it possible to observe both forks. Based on its pinhole size opening in the housing, the lens is protected from damage that may be caused by lattice boxes or pallets.





MC9250

The MC9000 **fork camera** is designed especially for fork lift trucks and is integrated into the **tips of the lift's fork**. This places the camera at the eye level of the pallet. Based on its pinhole size opening in the housing, the lens is protected from damage that may be caused by lattice boxes or pallets.





MC925C

The MC9000 fork camera is designed especially for forklift trucks and is mounted to the inside of the fork. Two LED high resolution modules let the forklift operator maintain visual contact with the forks even during poor lighting conditions. Based on its pinhole size opening in the housing, the lens is protected from damage that may be caused by lattice boxes or pallets.

Technical Data	MC90xx	MC9150P
Image sensor	CMOS 1/4"	CMOS 1/4"
Horizontal angle of view	30° 50°	50°
Resolution	H 640 x V 480 pixels	H 640 x V 480 pixels
Luminous sensitivity	< 0.2 lx	< 0.2 lx
Window heater	Passive	Passive
Protective glass	√ (plastic)	√ (plastic)
Voltage supply	12 V DC ±10%	12 V DC ±10%
Video system	PAL	PAL
Type of protection	IP68 IP69K	IP68 IP69K
Shock-resistant	100 g	100 g
Vibration-resistant	10 g	10 g
Storage temperature	-40 °C to +85 °C	-40 °C to +85 °C
Operating temperature	-40 °C to +85 °C	-40 °C to +85 °C
Housing	Stainless steel	Stainless steel
Weight	0.30 kg	0.21 kg

MC9250	MC925C	Technical Data
CMOS 1/4"	CCD 1/4"	Image sensor
30° 50°	45°	Horizontal angle of view
H 640 x V 480 pixels	H 542 x V 586 pixels	Resolution
< 0.2 lx	< 0.5 lx	Luminous sensitivity
Passive	Passive	Window heater
√ (plastic)	√ (plastic)	Protective glass
12 V DC ±10%	12 V DC ±10%	Voltage supply
PAL	CCIR	Video system
IP68 IP69K	IP68	Type of protection
100 g	100 g	Shock-resistant
10 g	10 g	Vibration-resistant
-40 °C to +85 °C	-35 °C to +75 °C	Storage temperature
-40 °C to +85 °C	-30 °C to +65 °C	Operating temperature
Stainless steel	Stainless steel	Housing
0.30 kg	0.40 kg	Weight

HEAVY-DUTY CAMERAS





MC4000A-IR

The MC4000A-IR is a heavy-duty camera with a high degree of electromagnetic compatibility (EMC) and infra-red lighting. This enables the camera to be used especially in the dark and in areas where the changing conditions of electric or electromagnetic effects must be eliminated.





PathFindIR II

The PathFindIR II is a thermal imaging camera, that is used especially in 100% darkness, in areas with high smoke concentration, in fog, or during snowstorms. The operator receives a clear image and can see five times farther than with conventional floodlights and, therefore, can detect persons, animals and objects well ahead of time.

Technical Data	MC4000A-IR	PathFindIR II
Image sensor	CMOS 1/4"	Microbolometer without cooling
Horizontal angle of view	20° 40° 70° 90° 100° 115°	H 36° x V 27°
Resolution	H 640 x V 480 pixels	320 x 240 pixels
Luminous sensitivity	0 lx	0 lx
Window heater	✓	✓
Protective glass	✓ (extremely scratch-resistant)	✓
Voltage supply	9 V to 32 V DC	6 V DC to 16 V DC
Video system	PAL	PAL NTSC
Type of protection	IP68 IP69K	IP69K
Shock-resistant	50 g	✓
Vibration-resistant	5 g	✓
Storage temperature	-46 °C to +85 °C	-55 °C to +95 °C
Operating temperature	-46 °C to +85 °C	-40 °C to +80 °C
Housing	Aluminium, anodised	Aluminium
Weight	0.40 kg	0.30 kg







Heavy-duty monitors provide the best possible images, regardless of the situation

MOTEC CAMERAS CAN BE PLACED ALMOST ANYWHERE

For every applicatio the right montor:

- . 7" to 19" screen size
- . Up to 4 video inputs
- . Housing protection class IP30 to IP65
- . Digital technology for superior image quality
- . Available in modules



HEAVY-DUTY MONITORS





MD3071A

Based on its design and accessories, the MD3071A is a heavy-duty monitor that can be used in all industry sectors. The images of the display are crystal clear, even under the most severe environmental conditions. The option to upgrade the software keeps the MD3071A at the stateof-the-art technology level and makes the camera future-proof.





The MD3071A-V is especially designed for the Motec 360° birdseye view system (MVS). The camera's vertical design displays the vehicle in a bird's eye view and in the direction of travel. The option to update the software ensures that the MD3071A can be updated any time and, therefore, makes the product future-proof.

Technical Data	MD3071A	MD3071A-V
Screen size	7" 17.8 cm 16:9 format	7" 17.8 cm 16:9 format
Resolution	H 800 x V 480 pixels	H 480 x V 800 pixels
Video inputs	3	3
Image display	Single image	Single image
Menu guide	Multiple languages	Multiple languages
Voltage supply	9 V to 60 V DC	9 V to 60 V DC
Video system	PAL NTSC	PAL NTSC
Type of protection	IP30	IP30
Shock-resistant	50 g	50 g
Vibration-resistant	5 g	5 g
Storage temperature	-30 °C to +80 °C	-30 °C to +80 °C
Operating temperature	-30 °C to +80 °C	-30 °C to +80 °C
Weight	0.61 kg	0.48 kg
Scope of delivery	Monitor, connection cable, operating instructions	Monitor, connection cable, operating instructions





MD3072B-Quad

The MD3072B-Quad is designed especially for mobile machines on which several cameras are mounted. When using the integrated video control unit, the monitor can display 4 camera images simultaneously. The integrated menu function and control leads for the automatic control of the cameras ensure the quick change of images.



MD3074A-Quad

The MD3074A-Quad is designed especially for mobile machines on which several cameras are mounted. When using the integrated video control unit, the monitor can display 4 camera images simultaneously. Compliance with this protection types makes the monitor watertight and suitable for storage monitoring. The integrated menu function and control leads for the automatic control of the cameras ensure the quick change of images.

MD3072B-Quad	MD3074A-Quad	Technical Data
7" 17.8 cm 16:9 format	7" 17.8 cm 16:9 format	Screen size
H 800 x V 480 pixels	H 800 x V 480 pixels	Resolution
4	4	Video inputs
Single split triple quad image	Single split triple quad image	Image display
\checkmark	✓	Menu guide
10 V to 32 V DC	48V DC (with MPM48)	Voltage supply
PAL NTSC	PAL NTSC	Video system
IP30	IP65	Type of protection
20 g	40 g	Shock-resistant
10 g	10 g	Vibration-resistant
-30 °C to +85 °C	-30 °C to +85 °C	Storage temperature
-20 °C to +80 °C	-30 °C to +80 °C	Operating temperature
0.62 kg	1.10 kg	Weight
Monitor, connection cable, operating instructions	Monitor, connection cable, operating instructions	Scope of delivery

HEAVY-DUTY MONITORS





MD3100

The MD3100 is a **10.2" LCD monitor** for industrial application with powder-coated metal housing. The front of the monitor complies with the regulations of the dust and spray water protection class.





17"-LCD Monitor

The 17" LCD monitor is a monitor for industrial applications and stationary use with powder-coated metal housing. The large screen size ensures the display of complex image combinations. The higher resolution provides sharp camera images that are true to the detail.

Technical Data	MD3100	17" LCD monitor
Screen size	10.2" 25.9 cm 16:9 format	17" 43.2 cm 4:3 format
Resolution	H 800 x V 480 pixels	H 1280 x V 1024 pixels
Video inputs	1	4
Image display	Single image	Single image
Menu guide	Multiple languages	Multiple languages
Voltage supply	10 V DC to 32 V DC	230 V AC (alternatively available as 24 V DC)
Video system	PAL NTSC	PAL NTSC
Type of protection	IP54 (front)	IP65 (front)
Shock-resistant	25 g	5 g
Storage temperature	-30 °C to +85 °C	-20 °C to +60 °C
Operating temperature	-20 °C to +70 °C	0 °C to +50 °C
Weight	1.66 kg	4.50 kg
Scope of delivery	Monitor, connection cable, operating instructions	Monitor, connection cable, operating instructions





19"-LCD Monitor

The 19" LCD monitor is a monitor for industrial applications and stationary use with **non-reflecting lens** and powder-coated metal housing. The large screen size ensures the display of complex image combinations. The higher resolution provides sharp camera images that are true to the detail.


19" LCD monitor	Technical Data
19" 48.3 cm 4:3 format	Screen size
H 1280 x V 1024 pixels	Resolution
	Video inputs
Single image	Image display
Multiple languages	Menu guide
24 V DC	Voltage supply
	Video system
IP54 IP65 (front)	Type of protection
5 g	Shock-resistant
-20 °C to +60 °C	Storage temperature
0 °C to +50 °C	Operating temperature
7.00 kg	Weight
Monitor, connection cable, operating instructions	Scope of delivery
	, ,



WITH MOTEC CONTROL UNITS, THE OPERATOR WILL ALWAYS BE TOP OF IT

These are your advantages:

- . Up to 8 heavy-duty cameras
- . Up to 5 heavy-duty monitors
- . Analogue and digital radio transmission









HEAVY-DUTY CONTROL UNITS





MB1205

The MB1205 is a video control unit for 2 cameras mounted on tractor vehicles. The functions of the MB1205, e.g., automatic switching of camera images for articulated trucks, cycle signals to activate the camera change-over, adjustable image mirroring for each camera, and third-party installations, are the outstanding features of the video control unit.





MB1405-Quad

The video control unit MB1405-Quad allows the display of up to 4 camera images simultaneously in what is referred to as quad split mode. The supplied remote control is used to switch between the different camera images.







MBE5200-1

The MBE5200-1 operator control unit makes it easy to manipulate all functions of the MC5200-1 motor zoom camera with a single device. Furthermore, the control module offers the opportunity to expand the system for the connection of an additional camera with a prime lens.





MVCD1000

The MVCD1000 is a digital, FPGA-SoC based, Ethernet and CAN-Bus heavy-duty video control unit. It is capable of processing 4 camera images in parallel, can merge additional sensor data and uses a monitor output or Ethernet video streaming to display these images.

MBE5200-1	MVCD100x	Technical Data
2	4	Camera inputs
2	1	Monitor connections
4	0 4 x GPIO*	Control leads
1	2 1*	CAN bus
Static	Static dynamic	Overlays
Single image	Single split triple quad image PIP H	Image modes
	Ultrasound radar inclination laser	Sensors
18 V to 32 V	9 V to 60 V	Voltage supply
PAL	PAL NTSC	Video system
IP54 (front)	IP68	Type of protection
50 g	50 g	Shock-resistant
5 g	5 g	Vibration-resistant
-40 °C to +80 °C	-40 °C to +85 °C	Storage temperature
-30 °C to +80 °C	-30 °C to +85 °C	Operating temperature
	* Only available in combination: 0 control leads + 2 CAN bus connections or 4 control leads and one CAN bus connection	

Molec Heavy-Duty Camera Solutions

HEAVY-DUTY CONTROL UNITS





MVCU1300

The MVCU1300 is an intelligent, CAN-controlled **heavy-duty-video control unit**. It combines video and sensor data (max. 12 sensors, e.g., ultrasound to measure distance) and can display this information on up to 2 monitors.





MVCU1400

The MVCU1400 is an intelligent, CANcontrolled **heavy-duty multi camera video control unit**. It can process up to 4 camera images and display these images on up to 2 monitors in a variety of modes.





MVCU1500

The MVCU1500 is an intelligent, CANcontrolled **heavy-duty multi camera video control unit**. It can process up to 8 camera images and display these images on up to 2 monitors in a variety of modes.





MVCU1600

The MVCU1600 is an intelligent, CAN-controlled high-end heavy-duty multi camera video control unit. It can process up to 8 camera images and display these images on up to 5 monitors in a variety of modes and with individual overlays.

Technical Data	MVCU1300	MVCU1401	MVCU1402
Camera inputs	1	4	
Monitor connections	2		2
Control leads	4 x SEL IN	4 x SEL IN	2 x SEL IN
CAN bus	1		1
Overlays	Static	St	atic
Image modes	Single image	Single split triple quad image PIP	
Sensors	Ultrasound inclination laser	Laser	
Voltage supply	9 V to 60 V	9 V to 32 V DC	18 V to 32 V DC
Video system	PAL NTSC	PAL	NTSC
Type of protection	IP69K	IP6	59K
Shock-resistant	50 g	5	0 g
Vibration-resistant	5 g	5 g	
Storage temperature	-40 °C to +85 °C	-35 °C to +85 °C	
Operating temperature	-30 °C to +85 °C	-30 °C to) +70 °C

MVCU1500	MVCU1600	Technical Data
8	8	Camera inputs
2	5	Monitor connections
8 x SEL IN	8 x GPIO	Control leads
1	1	CAN bus
Static	Static dynamic	Overlays
Single split triple quad image PIP H	Single split triple quad octal image PIP H	Image modes
Laser	Laser	Sensors
18 V to 32 V DC	9 V to 60 V	Voltage supply
PAL NTSC	PAL NTSC	Video system
IP65	IP68	Type of protection
100 g	50 g	Shock-resistant
5 g	5 g	Vibration-resistant
-40 °C to +85 °C	-50 °C to +85 °C	Storage temperature
-30 °C to +65 °C	-46 °C to +85 °C	Operating temperature



The Motec radio systems and cables connect all components

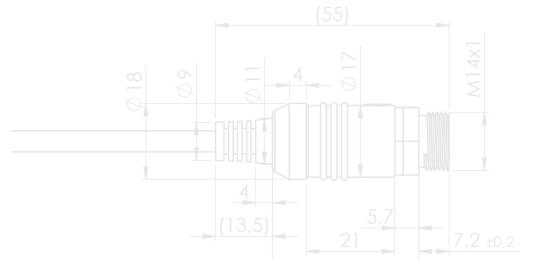
RADIO, DATA TRANSMISSION AND RECORDING, CABLE AND WLAN

The transmission mode and link for any requirement:

- . Analogue and digital radio transmission
- . In-house cable production
- . All cables come in a variety of lengths and designs
- . Reinforced cables and plugs robust and durable







MOTEC RADIO SYSTEMS





MVR6000

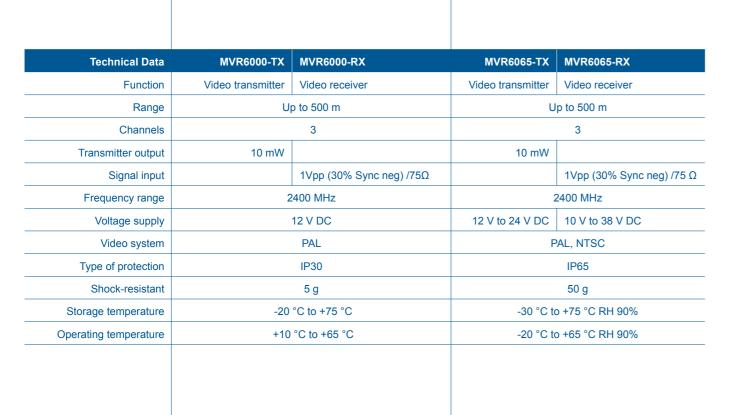
The analogue radio system MVRD6000 is a robust transmitter/receiver system for a wireless image transmission. Camera images are transmitted across great distances and displayed on the monitor without time delay. Several vehicles can seem signals broadcasted by a single transmitter.





MVR6065

The IP65 design of the analogue radio system MVR6065 makes it possible to transmit interference-free images across a distance of up to 500 m. It is also possible for several vehicles to receive the same camera signal. The radio system can be combined with the MVR6000 radio system.







MVRD1000

The digital radio system MVRD1000 is a robust transmitter/receiver system for a wireless image transmission. Using the compact wireless units, digital camera signals are quickly and without delay sent over long distances to the monitor.





MVR5200-1

The digital crane radio system MVR 5200-1 makes it possible to transmit a camera image of the motor zoom camera type MC5200-1 without any interference. In addition to the image transmission to the video receiver, the signals required for camera control are also sent to the camera via integrated data radio transmission.

MVRD1000-TX	MVRD1000-RX	VS5200.24-1	VE5200.24-1	Technical Data
Video transmitter	Video receiver	Video transmitter	Video receiver	Function
Up to 1	120 m	300 m unobstruct	ed view connection	Range
1			1	Channels
18 dBm EIRP		Max. 25 mW		Transmitter output
	-86 dBm		Max. 10 mW (1% ED)	Signal input
2400 MHz to	2483.5 MHz	5775 to 5830 MHz	868.0 to 868.6 MHz	Frequency range
9 V to 3	2 V DC	18 V 1	to 32 V	Voltage supply
PAL 25 f/s/N	ITSC 30 f/s	Co	CIR	Video system
IP6	9K	IF	265	Type of protection
	-	30	O g	Shock-resistant
-30 °C to +80	-30 °C to +80 °C RH 90%		-40 °C to +85 °C	
-20 °C to +70	-20 °C to +70 °C RH 90%		-35 °C to +60 °C	

MOTEC DIGITAL RECORDER





DVR-EMV200S

The DVR-EMV200S is a 2-channel H264 mobile recorder that supports up to 2 cameras. The recorder uses the functions 'Permanent recordings' or 'Proceed with event-controlled recordings'. The recording takes place during real time FullD1 with up to 50 images. An Ethernet interface is used as remote control and networks are used to control the recorder.



DVR-EMV400/-WLAN

The DVR-EMV400 or DVR-EMV400-WLAN is a 4-channel MPEG4 digital recorder used in mobile application for efficient hard drive and network utilisation. The graphic user interface, the recording speed, resolution, and quality can be adjusted individual for each camera. The recorder is equipped with a thermostatically-control heater. An Ethernet interface is used as remote control and networks are used to control the recorder.

Technical Data	DVR-EMV200S	DVR-EMV400 / DVR-EMV400-WLAN
Video format	PAL NTSC	PAL NTSC
Video input	2	4
Video output	1	2
Recording resolution	704 x 576/704 x 288/352 x 288 704 x 480/704 x 240/352 x 240	704 x 576/704 x 288/352 x 288 pixels
Recording speed	1 ~ 50 images for all resolutions	1 to 100 images 1 to 50 images
Memory	SD/SDHC/SDXC, 64 GB max.	2.5" SATA removable hard drive
Data export	USB SD card	USB Network
GPS	Integrated	Optional
Ethernet	\checkmark	✓
Interfaces	1 x USB 1 x RS-232	1 x RS-232 1 x RS-485 3 x USB 1 x GPS
Operating voltage	10 V DC to 32 V DC	10 V DC to 36 V DC
Shock-resistant		8 g
Vibration-resistant		0.75 g
Storage temperature	-40 °C to +85 °C	-40 °C to +85 °C
Operating temperature	-10 °C to +55 °C	-40 °C to +55 °C
Memory Data export GPS Ethernet Interfaces Operating voltage Shock-resistant Vibration-resistant Storage temperature	SD/SDHC/SDXC, 64 GB max. USB SD card Integrated / 1 x USB 1 x RS-232 10 V DC to 32 V DC -40 °C to +85 °C	2.5" SATA removable hard drive USB Network Optional / 1 x RS-232 1 x RS-485 3 x USB 1 x GPS 10 V DC to 36 V DC 8 g 0.75 g -40 °C to +85 °C





DVR-BD-301W-3G/-WIFI


The DVR-BD-301 W-WIFI is a WLAN enabled digital recorder for mobile application. Up to 4 heavy-duty cameras can be connected. The recording is started by simply pressing a button, it can be event- and time-controlled or controlled by movements in the AVI format. Live view and still images are possible in parallel and image quality and frame rate can also be set. GPS data can displayed in the image. Housing with a locking mechanism.

OVR-BD-301W-3G/-WIF	l de la companya de	Technical Data
PAL	NTSC	Video format
	2	Video input
	1	Video output
1280 x 512 pixels	1248 x 416 pixels	Recording resolution
1-50	1-60	Recording speed
SD SDHC S	SDXC 128 GB	Memory
USB SD	Network	Data export
Opt	ional	GPS
✓		Ethernet
1 x USB 1 x RS-45 2 x RS-232 1 x RS-485		Interfaces
8 V DC to 40 V DC		Operating voltage
		Shock-resistant
		Vibration-resistant
-10 °C to +60 °C		Storage temperature
-10 °C to +60 °C		Operating temperature

MOTEC STANDARD PLUG-IN CONNECTOR

(excerpts)







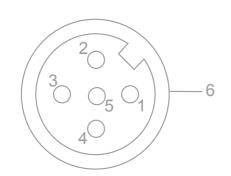
M12

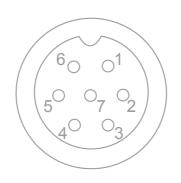
Plug-in connector for increased requirements. A special shielding concept ensures compliance with higher levels of the EMC standard.

Mini DIN

Robust mini DIN plug-ins with a watertight hexagon threaded permanent connec-

PIN assignment	Function	Colour	Function	Colour
1	Video signal	Coax cable core	Video signal	Coax cable core
2	Mirror	White	Mirror	White
3	12 V DC	Red	Switch signal	Black
4	Earth	Black	12 V DC	Red
5	Video shield	Coaxial shield	Earth/video shield	Coaxial shield
6	Exterior shield	Exterior shield		
7				









RD24

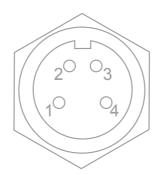
Robust watertight plastic plug with dirtresistant course thread. Recommended for use during wintertime and when using gloves is necessary. A lockable protective cap prevents the permeation of road salt.

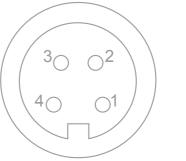


M16

Robust all-metal plug-in with threaded locking device. Suitable for connections that require only occasional removal.

Function	Colour	Function	Colour	PIN assignment
Video signal	Coax cable core	Video signal	Coax cable core	1
Video shield	Coaxial shield	Video shield	Coaxial shield	2
12 V DC	Red	12 V DC	Red	3
Earth	Coaxial shield (MKW)	Earth	Coaxial shield	4
	Black (MKS)			5
				6
				7





Mast and spiral cable



MOTEC STANDARD CABLE

(excerpts)

Connecting cable



MK496 Connecting cable

Plug-in connector: Mini DIN to M12, male 4p - female 5p Various lengths



MKS Connecting cable

Plug-in connector: M12 to M12, male 5p - female 5p Various lengths



MKW Connecting cable

Plug-in connector: Mini DIN to Mini DIN, male 4p - female 4p Various lengths



MKWW Connecting cable

Plug-in connector: Mini DIN to Mini DIN, male 4p - female 4p Various lengths



MK24

Plug-in connector: Mini DIN to M16, male 4p - female 4p Various lengths



MK5

Plug-in connector: M16 to M16, male 4p - female 4p Various lengths

MOTEC SPECIAL CABLE

(excerpts)



MK588 Spiral cable

Plug-in connector: M12 to M12, male 5p - female 5p Various lengths



MK701 Duo-mast cable

Plug-in connector: M12 to M12, male 5p - female 5p Various lengths

Spring-operated cable reel FLT-S-4.6-MTP-M12



Spring-operated



Spring-operated cable reel FLT-S-1.10-MTP-M12

Spring-operated cable reels are use to all wind up wires/cable automatically on mobile consumers. Flat spiral springs are used for the activation. This device is intended for mobile applications and connection to Motec products.




cable reels



Harmonised product supplements for Motec camera monitor systems:

- . Customized and functional
- . Enhanced comfort and protection







MOTEC ACCESSORIES FOR CAMERAS

Retainers



Quick-change bracket MC3000-SWH-1

Stainless steel bracket for easy and fast retrofitting vehicles that use multiple cameras. For cameras of the MC3000B series.



Vibration bracket/damper set MC1000

Reliable vibration dampers for cameras of the MC4000 and MC3000B series. The retaining bracket makes installation easy.



Quick-change bracket MC6000-SWH

Stainless steel bracket for easy and fast retrofitting vehicles that use multiple cameras. For cameras of the MC6000D series.



Retaining bracket set MC9000-H1

Stainless steel retainer for the MC9150 camera installation on the back of the fork. Protects the camera from damage.



Pendulum bracket MP5000-2

The bracket and damper for the MC5200-1 motor zoom camera. This assembly will keep the camera steady even during heavy winds and movements of the boom.



Installation bracket MC7000-MH10

Installation bracket for the heavy-duty camera MC7180N-4. Protects the camera from damage caused by tree branches or similar obstacles.



Light shield for MC3000B MC3000-LSL (long)

Effective glare shield made of 1 mm stainless steel for guaranteed sharp images, even in direct sunlight.



High-pressure cleaning set RS3000 for MC3000B

High-pressure cleaning set with pump, 5 m hose and 13 litre water tank. For cleaning dirty camera lenses, even while driving the vehicle.





For additional information and more products go to our website: www.motec-cameras.com



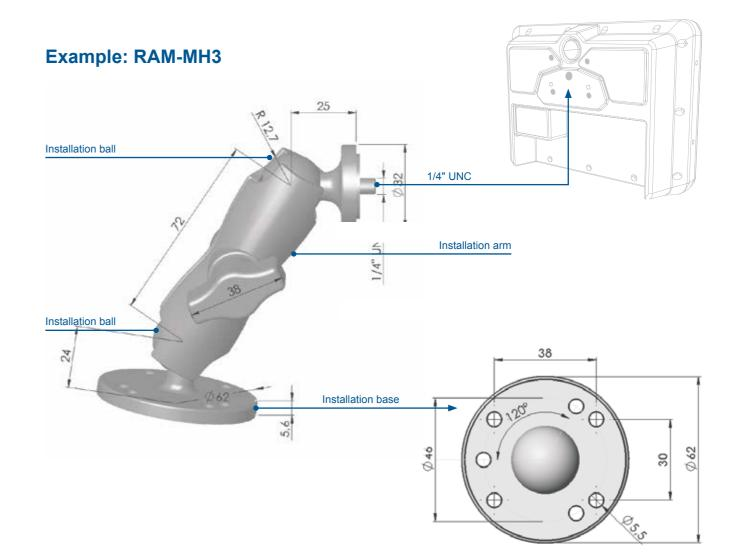
MOTEC ACCESSORIES FOR MONITORS

Retainers

RAM-MH1 Set	Total length 187 mm	Ball joint 1.5" with flange Installation base ball joint 1.5"
RAM-MH2 Set	Total length 187 mm	Ball joint 1.5" with flange Installation base ball joint 1.5" Installation plate VESA (powder-coated)
RAM-MH3 Set	Total length 125 mm	Installation of ball 1" Installation arm ball joint 1" Round installation base ball joint 1"
RAM-MH4 Set	Total length 218 mm	Ball joint 1.5" with flange Connecting element/arm 1.5" ball Dual clamp shell with C-ball 1.5"
RAM-MH5 Set	Total length 149 mm	Installation of ball 1" Installation arm ball joint 1" Installation base with 1" ball
RAM-MH6 Set	Total length 274 mm	Ball joint 1.5" with flange Connecting element/arm 1.5" ball Installation base with 2.5"/1.5" ball
RAM-MH7 Set	Total length 169 mm	Installation of ball 1" Installation arm ball joint 1" Suction base
RAM-MH8 Set	Total length 125 mm (+M6 170 mm)	Installation of ball 1" Installation arm ball joint 1" Installation base
RAM-MH9 Set	Total length 125 mm	Installation of ball 1" Installation arm ball joint 1" Round installation base ball joint 1" Retainer plate Chassis disk
RAM-MH10 Set	Total length 111 mm	Ball joint 1.5" with flange Installation arm Installation base for 1.5" ball







(All sets including fastening materials, some special tools and installation instruction.)



MOTEC ACCESSORIES FOR MONITORS

Light shields





Light shield MD3071A-LSH

Light shields and glare protection for monitors improve visibility and readability, even if exposed to direct sunlight

Damping sets





Installation and damping set MD-MS.V

Installation and damping set

Installation and damping sets absorb vibrations and shocks and, therefore, prevent the transmission of vibrations onto the monitor.

MOTEC ACCESSORY VOLTAGE/CURRENT



Battery box MAB5000

The battery box MAB5000 can supply the MVR5200 video radio system from the transmitter side. 24 V DC.



Battery box MAB1000

Flexible battery boxes that can be easily installed for the digital Motec radio system. Robust housing including lithium-ion battery.



Battery box MAB5000-1

Battery box with additional time relay which switches off the connected consumer if movement does not occur.



Replaceable battery MAB1000 battery

Supply voltage 12.6 V DC. Running time up to 10 hours at 15 °C. Charging time 3 to 5 hours.



Battery charging unit MAB1000-LG-1

The MAB1000-LG1 charger allows the user to charge a battery of type MAB1000. Charging temperature 5 to 50 °C.

Miscellaneous



MOTEC ACCESSORY VOLTAGE/CURRENT

Voltage transformers



Voltage transformers SW103.48.24/SW103.80.24

DC voltage converters for the uninterrupted power supply of camera systems. Available for 48 V DC and 80 V DC input voltage.



Voltage transformers MPM48

Voltage converter suitable for the use in cold storage and easy "piggyback" installation to the MD3074A monitor. For input voltage 48 V DC.

Power packs



Power pack NG230.12

Power pack NG230.24

Power packs guarantee an uninterrupted power supply of 12 or 24 Volt V DC.

MOTEC ACCESSORY **MISCELLANEOUS**



Signal boosting and distribution

The video distribution box MV13 distributes an analogue video signal and transmits this video signal to up to 3 outputs.



Operator control unit

The MBE1000 is a CAN bus-enabled operating



Video signal distributor 4x8

Video distributor with 4 inputs and 8 outputs. BNC connection on video distributor. Power supply 12 V DC.



Motec Power Light MPL-LED

LED signal light with ultra-bright LED and lens. Protection class IP67. Power supply 12 V DC.



MBE5200 Foot switch

The foot-operated rocker switch MBE5200 allows the machine operator the activate the simple zooming function of a Motec MC5200 motor zoom



MOTEC ACCESSORIES FOR MAST CABLES

Pulleys



Pulley MPS, MPS-2, MPS-3

Pulley for the selective guidance of a mast cable during the lifting process. Available for a variety of diameters.

Tension relief set



Tension relief set for mast cables


Designed for the prevention of damage to the mast cable's plug-in connection.




Motec Appendix...

USEFUL EXPLANATIONS

- . Motec match code
- Angle of view
- Image modes
- . IP protection classes








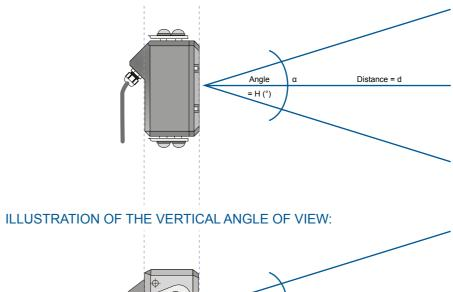
PRODUCT KEY FOR MOTEC CAMERAS

Camera match code



ANGLE OF VIEW HORIZONTAL AND VERTICAL

ILLUSTRATION OF THE HORIZONTAL ANGLE OF VIEW:



Angle α Distance = d = V (°)

CALCULATING THE REFERENCE POINT

The correlation between the displayed object field or the detection range and the distance (to the object) as a function of the selected camera's angle of view can be calculated by applying the following formula:

$S = 2 * d * tan(\alpha/2)$

S = Size of object field, d = Distance (optical axis), α = Aperture angle

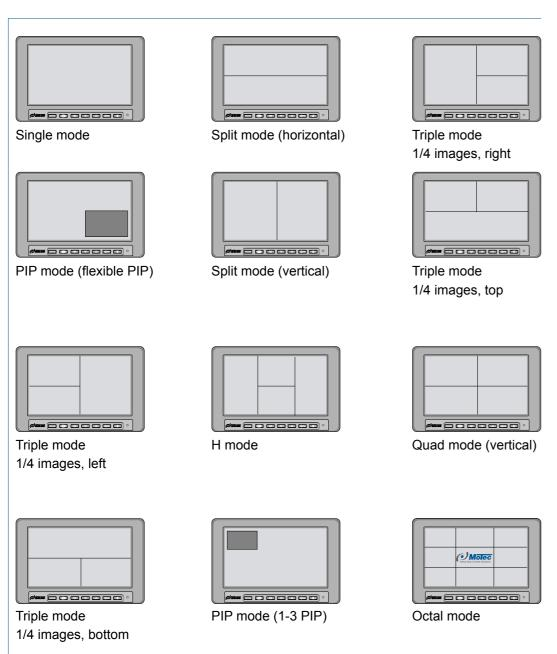
The height and width information in relation to the viewing area shown in the table and the diagrams always refer to the vertical line of the camera access (the optical axis). Observe the changes in this relationship when working on 3-D projection and inclined planes. In mathematical terms, these correlations require a very complex description and calculation. Therefore any additional illustration and mathematical derivation is omitted in this manual.

Angle of view



POSSIBLE ILLUSTRATIONS OF VARIOUS CAMERA IMAGES

Image modes



OVERVIEW OF IP PROTECTION CLASSES

IP CODE ACCORDING TO IEC 60529

Dust, water, vibrations – cameras must operate reliably even under difficult conditions. The IP code according to IEC 60529 specifies the environmental conditions under which the camera must be operating properly. The abbreviation IP stands for "Ingress Protection". In the IP code consists of 2 digits. The first digit defines the protection from contact and a specified test tool (1 mm test finger) and the ingress of solid materials (parts, wire, dust, etc.). The second digit defines the behaviour towards liquids (water drops, splash & spray water, high-pressure cleaners, etc.).

Code number 1	Scope of protection	Code number 2	Scope of protection
0	No protection against con- tract, no protection against solid foreign objects	0	No water protection
1	Protection against large-area contact by hand, protection against foreign objects with $\emptyset > 50$ mm	1	Protection against vertical water drops
2	Protection against finger contact, protection against foreign objects	2	Protection against water drops contacting the surface at a random angle up to 15° from the vertical plane
3	Protection against contact with tools, wires or similar objects with Ø > 2.5 mm, protection against foreign objects with Ø > 2.5 mm	3	Protection against water drops contacting the surface at a random angle up to 60° from the vertical plane
4	Similar to 3, however, with the specification of Ø > 1 mm	4	Protection against splash water from all directions
5	Protection against contact, protection against dust deposits on the inside	5	Protection against water jet (nozzle) from any random angle
6	Complete protection against contact, protection against ingress of dust	6	Protection from water permeation during temporary flooding
		7	Protection from water permeation during temporary immersion in water
		8	Protection from water permeation during permanent immersion in water
		9K	Protection against permeating water during exposure to high pressure/steam operation (specified at 100 bar/80 °C and 16 L/min)

IP code

(See also page 18-19.)



Motec GmbH

Oberweyerer Straße 21 65589 Hadamar-Steinbach GERMANY

Phone +49 0 6433-9145 0 Fax +49 0 6433-9145 45 info@motec-cameras.com www.motec-cameras.com